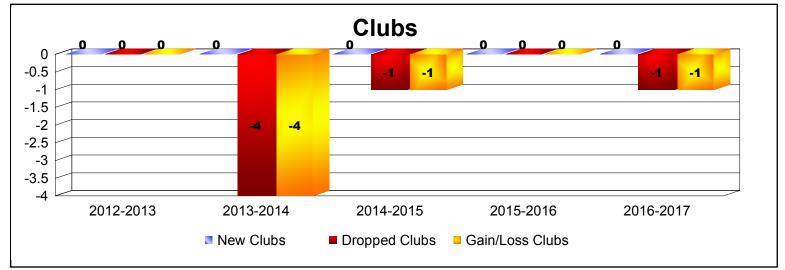
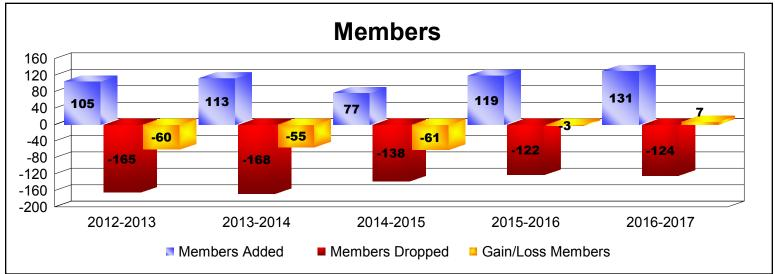
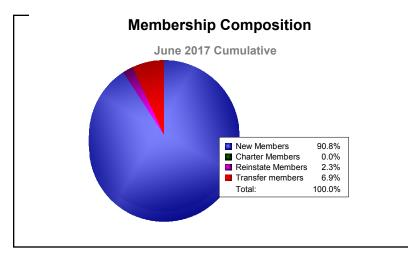
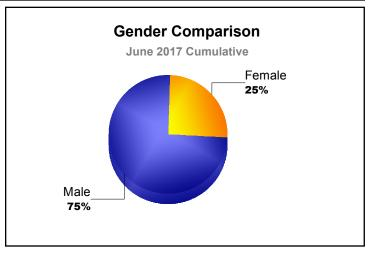
District 5 SKN As of June 2017 Cumulative

Year	New Clubs	Dropped Clubs	Gain/ Loss Clubs	New Members	Charter Members	Reinstate Members	Transfer Members	Total Member Added	Total Members Dropped	Gain/ Loss Members
2012-2013	0	0	0	93	0	1	11	105	-165	-60
2013-2014	0	-4	-4	84	12	4	13	113	-168	-55
2014-2015	0	-1	-1	62	1	3	11	77	-138	-61
2015-2016	0	0	0	113	0	2	4	119	-122	-3
2016-2017	0	-1	-1	119	0	3	9	131	-124	7
Average	0	-1	-1	94	3	3	10	109	-143	-34









MBR0065 Page 1 of 1 7/21/2017 12:51:10PM